Bobcat Series

Gas, LP or Diesel Engine-Driven Welder/AC Generator



Quick Specs

Industrial Applications

Maintenance
Repair
Farm/Ranch Applications
Fabrication
Structural Steel Work
Use as a Stand-Alone Generator

Processes

Stick (SMAW)
Flux Cored (FCAW)
MIG (GMAW)
DC TIG (GTAW)
Non-Critical AC TIG (GTAW)
Air Carbon Arc (CAC-A) Cutting
and Gouging (3/16 in carbons)
Air Plasma Cutting and Gouging
with optional Spectrum models
Optional Battery Charger

Output Range 225 250 DC Stick/TIG 50-210 A 40-250 A AC TIG/Stick 50-225 A 40-250 A FCAW/MIG 19-28 V 17-28 V

Generator Power Output Rated at 104° F (40°C)

225: 10,000 Watts Peak, 9500 Watts Continuous 250: 10,500 Watts Peak, 9500 Watts Continuous

Accu-Rated — Not Inflated Generator Power

The Power of Blue®.

Reliable Bobcat engine-driven welding generators are the industry standard for quality and value. Multiprocess weld output, strong generator power, and most important — rated #1 in reliability, make the Bobcat the welding industry's most popular choice.

Bulletproof inside and out.

Increased fuel capacity to 12 gallons means many hours of run time before refueling.

Ten-degree skewed-rotor design for smoother generator power.

Exclusive! High-Impact Protective Armor -

- Protective armor with receptacle and output stud covers provides a virtually indestructible barrier from damage
- High-impact resistance in all temperatures

Other applications include: automotive bumpers, tractor hoods and panels, lawn mower decks, large structural parts, etc.

Accu-Rated™ 10,500 watts of usable peak power cranks out enough power for most applications: job site, farm/ranch, or home.

Toughest Welders...



More Horsepower!



Bobcat 250 (gas model) shown **New!** More horsepower — 22 HP Robin or 23 HP gas/25 HP LP Kohler® provides more power for demanding weld and generator loads. More guts, more glory!

New! Meter maintenance displays.

- Hour meter function
- Oil change interval
- Diesel: High coolant temperature and low oil pressure shutdowns
- Diesel: Low fuel shutdown engine shuts down before system runs out of fuel, making restarts easy

Output stud and receptacle covers required by OSHA and CSA for job site safety.

Bobcat 250 models only

See Upgrade Benefits on page 2 for more information.

Fully enclosed case provides reduced sound levels, fully protected engine, and utilizes the same holemounting pattern as past models.

Reduced sound level (Gas/LP) — 1/3 less noise than previous models. Quietest in its class.

The addition of the Bobcat's Tri-Cor™ Technology provides improved Stick arc performance with 7018 electrodes.

Front panel fuel and sight gauges provide convenient fuel level indication. Note: Diesel engine will shut down before the system runs out of fuel making restarts easy.





Welder/generator is warranted for 3 years, parts and labor. Engine is warranted separately by the engine manufacturer.





Miller Electric Mfg. Co.

An Illinois Tool Works Company 1635 West Spencer Street Appleton, WI 54914 USA

International Headquarters

Phone: 920-735-4505 USA FAX: 920-735-4134 Canadian FAX: 920-735-4169 International FAX: 920-735-4125

Web Site

www.MillerWelds.com



Specifications (Subject to change without notice.)





Model	Welding Mode	Process	Amp/Volt Ranges	Weld Output Rated at 100% Duty Cycle (at 104°F/40°C)*	Single-Phase Generator Power	Sound Levels at Rated Output, 7 m (23 ft)	Dimensions (height is to top of exhaust)	Net Weight**
Bobcat	CV/DC	MIG/FCAW	19-28 V	200 A at 20 V	Peak: 10,000 watts	81.5 dB	H: 33 in (838 mm)	530 lb
225	CC/DC	Stick/TIG	50-210 A	210 A at 25 V	Continuous: 9500 watts	(106.5 Lwa)	W: 20 in (508 mm)	(240 kg)
	CC/AC	Stick/TIG	50-225 A	225 A at 25 V	120/240 VAC, 84/42 A, 60 Hz		D: 45-1/2 in (1156 mm)	
Bobcat 250	CV/DC	MIG/FCAW	17-28 V	250 A at 28 V (275 A at 25 V, 60% Duty Cycle)	Peak: 10,500 watts Continuous: 9500 watts 120/240 VAC. 88/44 A. 60 Hz	Kohler: 75.5 dB (100.5 Lwa) Robin: 76.5 dB	Gas/LP Model: H: 33 in (838 mm) W: 20 in (508 mm)	Gas/LP Model: 560 lb
	CC/DC	Stick/TIG	40-250 A	250 A at 25 V	120/240 VAO, 00/44 A, 00 112	(101.5 Lwa) Kubota: 80.5 dB	D: 45-1/2 in (1156 mm) Diesel Model: H: 34-1/4 in (870 mm)	(254 kg) Diesel Model:
	CC/AC	TIG/Stick	40-250 A	250 A at 25 V		(105.5 Lwa)	W: 20 in (508 mm) D: 52 in (1321 mm)	700 lb (318 kg)

Note: Derate outputs up to 5% when using LP fuel.

Certified to both Canadian and U.S. Standards for welding equipment available. See ordering information on back. *Rated at sea level. **Net weight without fuel.

Engine Specifications (Engines warranted separately by the engine manufacturer.)

Engine Brand/ Warranty	Horsepower (HP)	Туре	Weld Speed	ldle Speed	Fuel Capacity	Oil Capacity	Standard Shutdowns
Kohler: 3-year mfg.	23 HP (gas), 25 HP (LP) at 3600 RPM	Twin-cylinder, 4-cycle overhead valve, industrial air-cooled, gasoline or LP	3600 RPM	2300 RPM	12 gal (45 L)	1.75 qt (1.7 L), 2 qt (1.9 L) with filter	Low Oil Pressure
Robin: 3-year mfg.	22 HP at 3600 RPM	Twin-cylinder, 4-cycle overhead valve, industrial air-cooled, gasoline	3600 RPM	2300 RPM	12 gal (45 L)	1.6 qt (1.5 L), 1.8 qt (1.75 L) with filter	Low Oil Pressure
Kubota: 2-year limited North American mfg.	19 HP at 3600 RPM	3-cylinder, industrial liquid-cooled, diesel	3600 RPM	2450 RPM	12 gal (45 L)	3.4 qt (3.2 L)	Low Oil Pressure/ High Coolant Temperature/Low Fuel

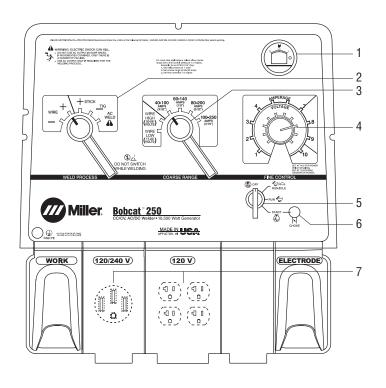
Upgrade Benefits

Why Upgrade?	Bobcat 225		Bobcat 250	Bobcat 250 Benefits
DC Stick/TIG Output	50-210 A	Upgrade	40-250 A	19% more output
AC Stick/TIG Output	50-225 A	Upgrade	40-250 A	11% more output
Stick/TIG Ranges	3	Upgrade	4	Ranges match more electrode diameters
Wire Output	19-28 V, up to 200 A	Upgrade	17-28 V, up to 275 A	75% more output
Generator Power	10,000 watts peak	Upgrade	10,500 watts peak	500 watts more power
Sound Levels at 7 m (23 ft)	81.5 dB	Upgrade	75.5	Much quieter (approx. 1/3 less noise)
Fully Enclosed Case	NO	Upgrade	YES	Full engine protection, quieter
Front Panel Fuel Gauge	NO, sight gauges	Upgrade	YES, and sight gauges	Easy to read fuel level
Weld Performance				
Stick Performance	GOOD/VERY GOOD	Upgrade	VERY GOOD	Tri-Cor stabilizer improves Stick arc
Flux Cored Performance	GOOD	Upgrade	VERY GOOD	Easier to make good weld

Why buy a GAS or	Gas Advantages	Diesel Advantages
DIESEL Engine?	Lower product cost	• Uses 20 – 35% less fuel
	Less weight	• 1-1/2 to 2 times the engine life
	Smaller size	Required on some job sites
	Easier cold weather starting	
	Less expensive engine repairs	
	Better engine warranties	



Function Guide



- **1. Maintenance Displays** provide engine hours and oil change interval information. Diesel model adds high coolant temperature and low oil pressure shutdowns.
- 2. Weld Process Selector Switch makes choosing between Stick, Wire and TIG processes easy. Switch also automatically changes polarity with process selection to make sure the machine is easy to set with little effort or knowledge.
- 3. Coarse Range Control

225 Model — Three Stick/TIG and one Wire range are available for output control. Stick/TIG ranges are designed to electrode diameters (3/32, 1/8 and 5/32 in) making these models **very easy to set**.

250 Model — Four Stick/TIG and two Wire ranges are available for output control. Stick/TIG ranges are designed to electrode diameters (3/32, 1/8, 5/32 and 3/16 in) making these models **very easy to set**.

- **4. Fine Adjust Control** makes it easy to fine tune amperage within a coarse range. Set control above 7 for best power while welding and to 10 for generator-only use.
- Engine Control Switch is used to start the engine and then select between Auto Idle and High Speed Lock. Diesel model can be locked in idle for low-speed starting.
- **6. Engine Choke Control** (Gas/LP models) is used for easy engine starting.

Glow Plugs (Diesel model) assist in cold weather starting.

7. 120 VAC and 240 VAC Covered Receptacles with Circuit Breakers meet/exceed OSHA/CSA requirements for job site safety (optional 120 VAC GFCI receptacles available).

Note: For matching plug, order #119 172.

Rated #1 in Reliability

The Bobcat Competitive Advantage

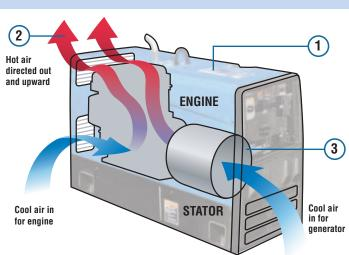
Make deadlines, not excuses.

 68% of service technicians, managers and owners, recommend the Bobcat over the competition.



Technician Recommendations

- 98% of current owners are "satisfied to very satisfied" with the Bobcat."
- *Based on an independent survey of thousands of Bobcat owners.



- 1 The fully enclosed case design virtually eliminates hot air recirculation when machine is mounted in tight spots.
- 2 Louver-directed air flow keeps the temperature of internal parts cool for maximum performance and extended life.
- Patented self-cooling stator barrel completely encloses and protects its generator from the dirtiest and harshest environments.



All ratings are tested at 104° F (40° C) to maintain tough work schedules, even in hot weather.


Directed airflow improves cooling for long engine and component life.

The Bobcat Generator Power Advantage



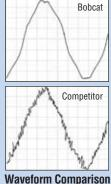
Accu-Rated™— Not Inflated Generator Power

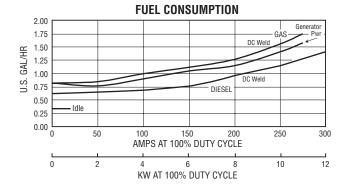
Miller's Accu-Rated™ 10,500 watts of *usable* peak power is delivered for a minimum of 30 seconds. Accu-Rated means peak power is usable for maximum generator loads such as plasma cutting, Millermatics and motor starting. Accu-Rated peak power beats the competition's very short-duration peak or surge power. Use your peak power, it's more than a number.



Smooth Power - Not Spike Power

Revolutionary ten-degree skewed-rotor design optimizes generator performance for smoother power—not spiked power found with other brands. Better power—better performance.





FUEL CONSUMPTION DATA

- · 12-gallon fuel capacity.
- On a typical job using 1/8-in 7018 electrodes (125 A, 20% duty cycle) expect about 20 hrs (gas) or 24 hrs (diesel) of operation.
- Welding at 150 A, 40% duty cycle uses approximately: 3/4 gallon per hour — about 16 hrs of operation (gas) or 1/2 gallon per hour — about 20 hrs of operation (diesel).
- Under a continuous load of 4000 watts of generator power, the Bobcat would run for about 14 hrs (gas) or about 17 hrs of operation (diesel).

TYPICAL EQUIPMENT POWER USAGE

Bobcats will easily start and run the following equipment:

Equipment	Starting Watts	Running Watts			
Barn Cleaner (5 HP)	11,600	3000			
Silo Unloader (5 HP)	12,200	4300			
Portable Conveyor (1/2 HP)	3400	1000			
Milker (5 HP)	10,500	2800			
Hand Drill (1/2 inch)	600	600			
Circular Saw (8-1/4 inch)	1400	1400			
Air Compressor (1-1/2 HP)	8200	2200			
Flood Lights (Vapor)	1250	1000			
Refrigerator/Freezer	2200	700			
Sump Pump	1300	800			
Millermatic® 210 MIG Welder (30–210, 230 V)	6500	6500			
Spectrum® 625 (30 A, 230 V, 1/2 in cut)	6900	6900			

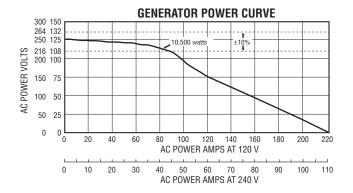
To select a generator that has enough power output in watts, add the watts for the items you want to simultaneously run. Tools and appliances with induction motors may require 3–7 times the listed wattage when starting. All data listed is approximate—check your tool/appliance for specific wattage requirements.

SIMULTANEOUS WELDING AND POWER

Weld Current in Amperes	Total Power in Watts	120 V Full kVA Receptacle Amperes	240 V Full kVA Receptacle Amperes
0	10,500	88*	44*
90	8000	66*	33
125	5200	43*	21
180	3500	29*	14
250	2200	18	9

For example, if you're welding at 125 amps you also have 5200 watts available for powering lights or tools (either 43 amps from the 120 volt full kVA receptacle or 21 amps from the 240 volt full kVA receptacle).

*50 A, 120/240 VAC receptacle. See Owner's Manual for additional information.



Tools and motors are designed to operate within 10% of 120/240 VAC. The Bobcat's power generator provides strong power while keeping the voltage within 10% of 120/240 VAC. This increases tool/motor performance and life.



Genuine Miller Options *Available as factory option. See ordering information on back page.

GFCI Protection* #195 496 Field Ground Fault Circuit Interruptors are required on some construction sites. Kit contains two GFCI 120 VAC duplex receptacles. (240 VAC GFCI receptacle not required).

LP Gas*

Liquid withdrawal with vaporizer and regulator. Does not include tanks, brackets, or hose from tank to regulator.

Note: Requires LP Tank Mounting Assembly #195 329.

Electric Fuel Pump* #195 214 Field For gas models at high altitude. Improves engine starting and high-output performance.

Battery Charger*

Built-in system for industrial battery charging. Charges 12, 24 and 36 V batteries while not welding or using generator power. Note: AC weld output not available with this option.



Female Receptacle



Adapter Cord, Full KVA #300 158 Field NEMA 14-50P to NEMA 6-50R. Adapts engine drive 120/240 V plug to common Millermatic® and Spectrum® 240 V plug.



FA-7.5 Flame Arrestor Fuel Cap (Gasoline Red) #042 632 Field Lockable for added protection.

Spark Arrestor #043 579 Field Mandatory when operating on California grasslands, brush or forest-covered land, and all National Forests. For other areas, check your state and local laws.



Remote Oil Drain/ Filter Kits (Kohler) #300 106 Field. 28-Inch Kit (shown) Oil filter and drain can

be accessed from the rear of the machine.

#300 236 Field, 52-Inch Kit Oil filter and drain can be relocated to be accessed at front of the machine or under the deck of a truck.

Makes servicing easy when engine drive is mounted in tight spots.



Full KVA Plug Kit **#119 172** Field 120/240 VAC, 50 amp plug (NEMA 14-50P) to fit full KVA receptacle.

Order the following from Miller Service Parts.

Engine Tune-Up Kits

#230 015 Field. Kohler CH23 (Gas) #180 096 Field. Kohler CH20 (LP)

and CH730 (LP) #199 062 Field, Robin EH 65 #206 421 Field, Kubota D722

Tune-up kits include spark plugs (Gas/LP models) and engine filters.

TIG Adapter with Extension #195 350 Field Extension with Power Cable Adapter 45V11. Required for scratch start TIG welding with Bobcats.

Genuine Miller Accessories

Protective Covers

Heavy-duty, water-resistant and mildewresistant covers protect and maintain the finish of the welder.



#195 333

For Gas models without Protective Cage or Running Gear.

#195 529

For Gas models with Protective Cage and/or Running Gear.

#195 334

For Diesel model without Protective Cage or Running Gear.



Protective Cage with Cable Holders #195 331 Gas/LP #300 052 Diesel Rugged cage with cable holders protects

your investment. Can be used with running gear, Gas Cylinder Mounting Assembly, LP Tank Mounting Assembly, or with trailer.



Flat-Terrain Running Gear #195 327 Gas/LP Two heavy-duty 15 in pneumatic tires with innertubes and two 5 in

rubber swivel casters and a rugged handle make this perfect for hard, flat surfaces.



All-Terrain **Running Gear** #195 326 Gas/Diesel Two heavy-duty 15 in and two 10 in pneumatic tires

with innertubes and a rugged handle provide maximum maneuverability. Note: Cannot be used with Gas Cylinder Mounting Assembly or LP Tank Mounting Assembly.



Flat-Terrain **Running Gear with Protective Cage** #195 366 Gas/LP Rugged cage with cable holders protects

your investment and is easy to move around on flat surfaces.



All-Terrain Running Gear with Protective Cage #195 328 Gas Rugged cage with cable holders protects your investment and is

easy to move around the jobsite.

Note: Cannot be used with Gas Cylinder Mounting Assembly or LP Tank Mounting Assembly.



Gas Cylinder **Mounting Assembly** #195 330 Gas/Diesel Designed for use with Flat-Terrain Running Gear, Protective Cage, or by itself. Includes

base tray with bottle bracket, vertical support rack and safety chain.

Note: Cannot be used with LP Tank Mounting Assembly.



LP Tank Mounting Assembly #195 329 LP Designed for use with Flat-Terrain Running Gear, Protective Cage,

or by itself. Includes bracket and clamp to mount 33 and 43 lb tanks horizontally, and hose with fittings to converter.

Note: Cannot be used with Gas Cylinder Mounting Assembly.



Genuine Miller Accessories (continued)

Plasma Cutting



Spectrum® 375 X-TREME™ #903 303 Spectrum® 375 X-TREME™ with X-CASE™ #903 339 (not shown)
See Lit. Index No. PC/9.2.

Spectrum® 625 #907 058 See Lit. Index No. PC/9.5.

Spectrum 2050 #903 777-01-2 See Lit. Index No. PC/7.0.

MIG/Flux Cored Welding



SuitCase™ 8VS Wire Feeder #194 890 SuitCase™ X-TREME™ 12VS Wire Feeder #195 500

Lightweight, portable, voltage-sensing wire feeders include secondary contactor and gas valve. Require drive roll kit. See Lit. Index Nos. M/6.4 and M/6.41.



Spoolmate™ 3545 Spool Gun #195 015
Rated 150 amps at 60% duty cycle. Extend the weld process range by adding an economical, portable system for aluminum and small wire. Includes 20 ft (6 m) cable assembly. See Lit. Index No. M/1.5.
SGA 100C required for hookup.

SGA 100C Control #043 857

SGA with contactor required to connect Spoolmate 3545 to CV engine drive. Includes 10 ft (3 m) 115 VAC power cable and plug, 6 ft (1.8 m) interconnecting cable, and 5 ft (1.5 m) gas hose.



Spoolmatic® 30A Spool Gun #130 831 Rated 200 amps at 100% duty cycle. Air-cooled, 1-lb spool gun for aluminum MIG. Includes 30 ft (9.1 m) cable assembly. See Lit. Index No. M/1.5. WC-115A required for hookup.

WC-115A Control #137 546-01-1 With contactor. Use with Spoolmatic 30A.



Note: The following Millermatic machines can be operated utilizing generator power.

The Millermatic line of MIG welders are complete arc welding power source, wire feeder and gun packages designed for portability and ease of use.

Millermatic® 135 #907 019 See Lit. Index No. DC/12.43

Millermatic® 175 #907 020 See Lit. Index No. DC/12.44

Millermatic® 210 #907 046 See Lit. Index No. DC/12.46

Millermatic® DVI #907 252 See Lit. Index No. DC/12.52

TIG (GTAW) Welding



Dynasty® 200 SeriesFor premium portable
AC/DC TIG arc quality.
See Lit. Index No.
AD/4.8.



HF-251 Series #042 388 HF-251D-1, 115 VAC High-frequency arc starter and stabilizer. See Accessory Lit. Index No. AY/5.0. Requires Secondary Contactor.

Secondary Contactor #041 969 Field Required to use HF-251D-1.

Trailers and Hitches



HWY-1000 Trailer #195 013

A 1000 lb (454 kg) capacity highway trailer with welded steel tubing frame, heavy-duty axle with roller bearing hubs and leaf-spring suspension. The HWY-1000 comes with jack stand, 2 in (50 mm) ball hitch, fenders and lights.

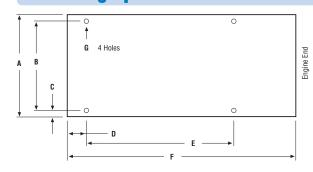
Note: Trailer is shipped unassembled.

Cable Tree #195 023

Provides an area to conveniently wrap weld cables and extension cords on the HWY-1000 trailer.

Lunette Eye 2-1/2 in (64 mm) #043 824

Mounting Specifications



- **A.** 20 in (508 mm)
- **B.** 16-1/2 in (419 mm)
- **C.** 1-3/4 in (44 mm)
- **D**. 6-1/16 in (154 mm)
- **E.** 32-3/4 in (832 mm)
- **F.** 45-3/8 in (1153 mm) (Gas) 52 in (1321 mm) (Diesel)
- G. 13/32 in (10 mm) diameter

Height: (to top of exhaust) 33 in (838 mm) (Gas) 34-1/4 in (870 mm) (Diesel)

Width: 20 in (508 mm)

Depth: 45-7/8 in (1164 mm) (Gas) 52-1/2 in (1334 mm) (Diesel)



Typical Installations for Bobcat 250



Stick (SMAW) Basic Equipment

- Four-position range switch provides fine amperage control for typical electrode diameters (3/32, 1/8, 5/32 and 3/16 in).
- AC weld output for good arc quality with iron powder electrodes without fighting magnetic arc blow.
- Strong auxiliary power while welding for example, if you are welding at 250 amps the Bobcat delivers 2200 watts of power to run tools, lights etc.



Flux-Cored (FCAW) Basic Equipment

SuitCase™ 8VS #194 890 SuitCase™ X-TREME™ 12VS #195 500

- 275 amps at 25 volts, 60% duty cycle (250 amps at 28 volts, 100% duty cycle). Strong output allows higher travel speeds and deposition rates than competitive machines.
- High voltage output ratings (28 volts at 250 amps) help to compensate for voltage drop across long weld cables.



MIG (GMAW) Basic Equipment

 SuitCase™ 8VS
 #194 890

 SuitCase™ X-TREME™ 12VS
 #195 500

 Millermatic® 135
 #907 019

 Millermatic® 175
 #907 020

 Millermatic® 210
 #907 046

 Millermatic® DVI™
 #907 252

- Use .035 in solid wire with 75/25 argon mixed gas for welding down to 16 gauge steel.
- Use .045 solid wire with a minimum of 80% argon gas for spray transfer on 1/8 in and thicker material (flat and horizontal position).
- Millermatic machines utilize generator power.



Aluminum MIG (GMAW) Basic Equipment

 Spoolmate™ 3545
 #195 015

 SGA 100C
 #043 857

 Spoolmatic® 30A
 #130 831

 WC-115A Control
 #137 546-01-1

• Excellent results from 1/8-1/2 in thick fillet welds.



Plasma Basic Equipment

- \bullet Spectrum $^{\!\scriptscriptstyle (\!g\!)}$ machines utilize generator power.
- Quality cuts with an optional Spectrum® plasma cutter.
- Replace heavy oxy-fuel cylinders with a lightweight, fast and versatile Spectrum® plasma cutter.
- Most plasma units require a separate air source.




TIG (GTAW) Basic Equipment

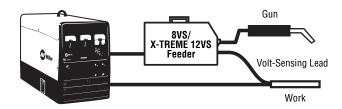
TIG Adapter w/Extension #195 350 • Required for Scratch Start TIG welding

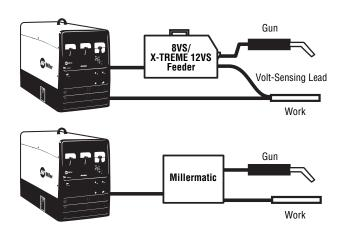
Dynasty® 200 Series

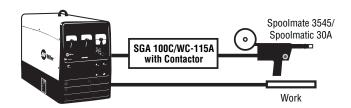
HF251D-1 #042 388 Secondary Contactor #041 969 RMLS-14 Switch #129 337

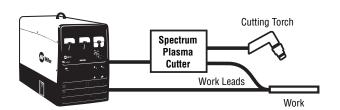
- Excellent DC TIG capabilities
- Non-critical AC TIG welding (no remote amperage control available on the Bobcat)

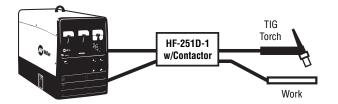














Ordering Information

Equipment and Options	Stock No.	Description	Qty.	Price
Bobcat 225 (23 HP gas)	#907 209 #907 209-01-1 #907 209-01-3	Base machine, CC/CV, AC/DC 10,000 watts With GFCI Receptacles With CSA Approval		
Debest 205 (22 HD Debis)	#907 209-01-4	With No Battery		
Bobcat 225 (22 HP Robin)	#907 210 #907 210-01-1 #907 210-01-2	Base machine, CC/CV, AC/DC 10,000 watts With GFCI Receptacles With CSA Approval		
Bobcat 250 23 HP gas, 25 HP LP Kohler)	#907 211 #907 211-01-1 #907 211-01-3 #907 211-01-4 #907 211-01-8 #907 211-03-1	Base machine, CC/CV, AC/DC 10,500 watts With GFCI Receptacles With CSA Approval With Electric Fuel Pump for High Altitude With No Battery With Battery Charger and GFCI Receptacles With LP Gas, CSA Approval and GFCI Receptacles		
Bobcat 250 (22 HP Robin)	#907 212 #907 212-01-1 #907 212-01-3 #907 212-01-4 #907 212-01-5 #907 212-02-1	Base machine, CC/CV, AC/DC 10,500 watts With GFCI Receptacles With CSA Approval With Electric Fuel Pump for High Altitude With No Battery With Battery Charger and GFCI Receptacles		
3obcat 250 Diesel 19 HP Kubota)	#907 213 #907 213-01-1 #907 213-02-1 #907 213-01-3	Base machine, CC/CV, AC/DC 10,500 watts With GFCI Receptacles With Battery Charger and GFCI Receptacles With No Battery (International)		
GFCI Protection	#195 496	Field		
Electric Fuel Pump	#195 214	Field. For gas models at high altitude.		
Adapter Cord, Full KVA	#300 158	Field		
Flame Arrestor Fuel Cap	#042 632	Field. Gas models		
Spark Arrestor	#043 579	Field		
Remote Oil Drain and Filter Kit	#300 106 #300 236	Field. 28-Inch Kit. For Kohler engine only Field. 52-Inch Kit. For Kohler engine only		
Full KVA Plug	#119 172	Field		
Engine Tune-Up Kits	#230 015 #180 096 #199 062 #206 421	Field. For Kohler CH23 (Gas). (Order from Miller Service Parts) Field. For Kohler CH20 (LP) and CH730 (LP). (Order from Miller Service Parts) Field. For Robin EH 65. (Order from Miller Service Parts) Field. For Kubota D722. (Order from Miller Service Parts)		
ΓΙG Adapter with Extension	#195 350	Field. Required for Scratch Start TIG welding w/Bobcats. (Order from Miller Service Parts)		
Accessories				
Protective Cover	#195 333 #195 529 #195 334	Gas models. Blue w/logo and flame. Not for use with protective cage or running gear Gas models. Blue w/logo. For use with protective cage and/or running gear Diesel model. Blue w/logo. Not for use with protective cage or running gear		
Protective Cage with Cable Holders	#195 331 #300 052	Gas/LP models Diesel model		
lat-Terrain Running Gear	#195 327	Gas/LP models		
All-Terrain Running Gear	#195 326	Gas/Diesel models. Cannot be used with Gas Cylinder or LP Tank Mounting Assemblies		
Flat-Terrain Running Gear with Protective Cage	#195 366	Gas/LP models		
All-Terrain Running Gear with Protective Cage	#195 328	Gas models. Cannot be used with Gas Cylinder or LP Tank Mounting Assemblies		
Gas Cylinder Mounting Assembly	#195 330	Gas/Diesel models. Cannot be used with LP Tank Mounting Assembly		
P Tank Mounting Assembly	#195 329	LP models. Cannot be used with Gas Cylinder Mounting Assembly		-
Spectrum® Plasma Cutters		See page 6		-
SuitCase™ Portable Wire Feeders	#10E 04E	See page 6		-
poolmate™ 3545 Spool Gun	#195 015	Requires SGA 100C Control. See Lit. Index No. M/1.5		-
GGA 100C Control	#043 857	See Lit. Index No. M/1.5		-
Spoolmatic® 30A Spool Gun	#130 831	Requires WC-115A Control. See Lit. Index No. M/1.5		-
VC-115A Control	#137 546-01-1	See Lit. Index No. M/1.5		-
Millermatic® Series MIG Welders Dynasty® 200 Series TIG Welders		See page 6 See Lit. Index No. AD/4.8		-
	#042 200			
HF-251D-1 Secondary Contactor	#042 388	115 VAC. Requires Secondary Contactor		
Secondary Londartor	#041 969			
	#105 012			
HWY -1000 Trailer Cable Tree	#195 013 #195 023			

Date: Total Quoted Price:



Distributed by: